

# DIRECT BEHAVIOR RATINGS:

Training Strategies to Improve Accuracy

Sayward E. Harrison, M.A./C.A.S.
T. Chris Riley-Tillman, Ph.D.
East Carolina University

Sandra M. Chafouleas, Ph.D. University of Connecticut

#### THE CURRENT DILEMMA

- 1) Problem Solving Models (RTI or PBS) essentially mean interventions for everyone in need
- 2) No Child Left Behind and IDEIA mandate defensible outcome data on all interventions
- 3) Traditional models assume spending a great deal of time on individual children
  - Assessment orientation Hours of assessment and report writing followed but meeting time
  - Traditional Consultation orientation A number of consultation sessions allowing a consultee to come up with intervention idea

# THE CURRENT DILEMMA FOR EDUCATIONAL PROFESSIONALS

#### So...

- More cases
- Higher levels of accountability
- And traditional methods assume there is lots of time...

#### Solution...

- Quick logical decisions
- Evidence based interventions
- Lots and lot of outcome data to determine effectives



# AN EFFICIENT PROBLEM SOLVING PROCESS

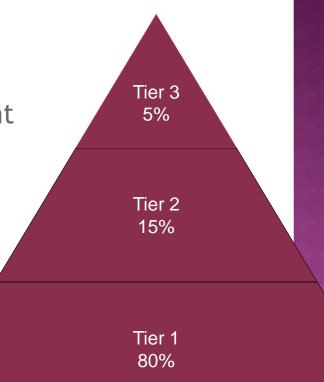
- Thus, it is even more critical for the problem solving process to be highly efficient
- How close are we to an efficient school-wide problem solving model?
  - We have the interventions
  - We have the academic assessment methods
  - We have the intervention methodology

But...we are missing a significant piece of the puzzle...

#### Social Behavior Assessment Methods

### THE IDEAL VISION

- Tier 3
  - EB Individual Intervention
  - CBM, SDO and Standardized Assessment
- Tier 2
  - EB Group/Individual Intervention
  - Direct Academic Data (e.g., CBM)
  - Direct Social Behavior Data
- Tier 1
  - Evidence Based (EB) Curriculum
  - Extant Data: Academic
  - Extant Data: Social Behavior



# SOUND FAMILIAR THE CASE FOR CURRICULUM BASED MEASUREMENT

- Difficulty/disagreement on how to assess student academic performance
- Achievement tests may not align with classroom objectives and teachers may not value the information obtained from them
- Informal observation of performance is the approach used and preferred by teachers.
  - BUT the reliability and validity of teachers' informal observation of student academic performance is unknown.

# SOUND FAMILIAR THE CASE FOR CURRICULUM BASED MEASUREMENT

- CBM emerged as a tool which combines the advantages of both standardized tests and informal observations
  - CBM generates reliable data that is valid with respect to widely used indicators of achievement such as achievement test scores, age, program placement, and teachers' judgments of competence.
  - These data are now being used to make screening, referral, IEP planning, pupil progress, and program outcome decisions.

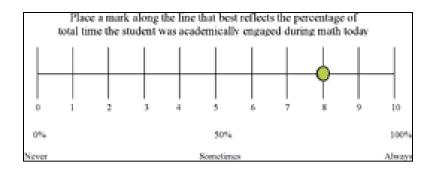
# THE MISSING PIECE - SOCIAL BEHAVIOR

- We KNOW we need to assess social behavior, but don't agree about how this should be done
- Rating scales are lengthy, often not useful for intervention
- Informal observation of social behavior is the approach used and preferred by teachers.
  - Unfortunately, the reliability and validity of teachers' informal observation of social behavior is unknown.



# THE NEW EMERGING ALTERNATIVE: DIRECT BEHAVIOR RATINGS


An emerging alternative to behavior rating scales, systematic direct observation and to informal observations is direct behavior ratings (DBR) which combines the advantages of both.



#### OTHER NAMES FOR THE DBR

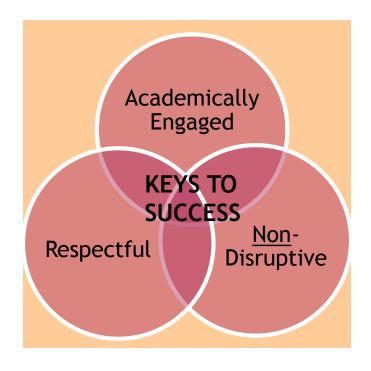
- Home-School Note
- Behavior Report Card
- Daily Progress Report
- Good Behavior Note
- Check-In Check-Out Card
- Performance-based behavioral recording

(Riley-Tillman, Chafouleas, & Briesch, 2007)



# WHAT CLASSROOM BEHAVIORS ARE MOST IMPORTANT?

- Academically Engaged
- Respectful
- Disruptive



## Standard DBR


#### DBR Form

Date:	Student:	Activity Description:
M T W Th F	Rater:	
Observation Time:	Behavior Descriptions:	
Start:	Academically engaged is actively or passively participating in the classroom activity. For example, writing, rassing his ber hand, answering a question, talking about a lesson, listening to the table. The reading silently, or looking at insurational materials.	
Check if no observation today	Disruptive Behavior is student action that interrupts regular school or classroom activity. For example, out of his-net seaf, fidefaule, playing with objects, acting aggressively, talking yelling about things that are uurelated to classroom instruction.	
	(If desired) Optional Behavior is	

Directions: Place a slash () along the line that best reflects (a) % of total time student was academically engaged and (b) % of total time or total = of times and enter exhibited disruptive behavior during the observation period. If desired, an additional behavior may be included by providing a definition above and their rating on the "optional behavior" line.







V1.1 © Chafouleas, Riley-Tillman, Christ, & Sugai Permission granted to photocopy for personal use

#### Directions for Using a Direct Behavior Rating (DBR)




#### What is a DBR

- DBR is a tool that involves a brief repeated (e.g., daily) rating of student behavior following a specified period of time (e.g., 45-minutes of math group work).
- DBR offers a way to quickly collect information over time about student behavior in the classroom.
- DBR can complement information about behavior gathered from other tools (e.g. office discipline referrals, direct observation, behavior rating scales).


#### How to use a DBR.

- Step 1: Complete information at the top of form, including specifying the observation period.
- Step 2: Review the definitions for academically engaged and disruptive behavior.
- Step 3: Decide whether to rate disruptive behavior as % of total time or total # of times.
- Step 4: Determine whether to rate an additional behavior (e.g., sleeping, stereotypy) and if so, write in the definition in the optional behavior section.
- Step 5: Immediately following observation period, complete the ratings. Check the "no observation today" box if you were unable to observe the student enough to confidently rate student behavior.

Example 1: Mrs. Smith is rating the % of total time that Emily was academically engaged during math instruction (10 - 10:44am). In this example, Emily displayed academic engagement 35% of the total observation period.



Example 2: Mr. Green is estimating the % of total time that Seth displayed disruptive behavior. Here, Seth was disruptive during 40% of the total observation period.



Example 3: Mr. White has decided to rate an additional behavior involving total # of times John displayed "yells at teacher" during science class (1:12 - 1:50pm). In this example, John displayed this behavior 7 times during the observation period.



<sup>\*</sup> Use % if disruptive behavior varies in duration or seems continuous in nature (e.g., time out of seat, fidgeting for lengths of time). Use # if disruptive behavior is short, unique events (e.g., hit, throw object, swear).

V1.1 © Chafouleas, Riley-Tillman, Christ, & Sugai Permission granted to photocopy for personal use

### WHO ALREADY USES THE DBR?

- 60% of teachers surveyed already use DBRs to change student behavior
- 32% to monitor or observe student behavior
- 81% to identify positive behaviors, 77% to identify negative behaviors
- 86% use with individual students, 19% with whole class, 9% with small groups
- 32% use DBRs "routinely" as part of classroom management plan

(Chafouleas, Riley-Tillman, & Sassu, 2006)



# MANY POTENTIAL USES FOR THE DBR

- Increase communication (teacher-student, home-school)
- As a component of an intervention package, particularly in self-management
- Provide "quick" assessment of behaviors, especially those not easily captured by other means
- Monitor student behavior over time

#### THE THORNY ISSUE

- •Are DBRs a reliable and valid measure of social behavior?
  - Do they concur with measure like SDO and BRS when appropriate?
  - Are they sensitive to change?
  - What about the details?
    - Behavior
    - Duration of Observation
    - Training
    - Scaling
    - And on and on....

#### PROJECT VIABLE

- A systematic line of empirical research on DBRs continues through an IES-funded Goal 5 grant (Project VIABLE: R324B060014).
- Goals involve development of DBRs for use in progress monitoring through three phases of investigation including
  - 1) foundations of measurement
  - 2) decision making and validity
  - 3) feasibility

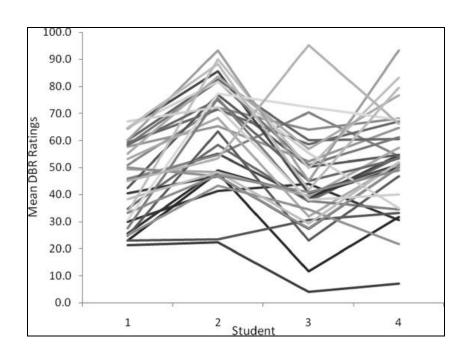
### TODAY'S DISCUSSION

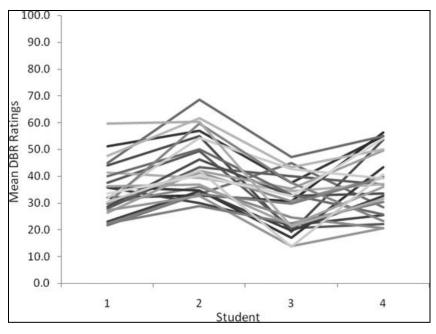
- Overview of recent training studies
- Discussion of future DBR training directions
- Implications for training teachers at your school

### TRAINING ISSUES

- Training I: The Impact of Training on the Accuracy of Direct Behavior Ratings (DBR)
  - Schlientz, M.D., Riley-Tillman, T.C., Briesch,
     A.M., Walcott, C.M., & Chafouleas, S.M. (2009)
- A training session utilizing practice and feedback resulted in greater accuracy compared to a brief familiarization session

Mean DBR ratings for "visually distracted" behavior for 4 students, engaged in a Lego building task designed to elicit frustration.





**Briefly Familiarized Participants** 

Formally Trained Participants

#### Research Questions:

- 1. Will training which includes practice with feedback improve systematic accuracy of DBR ratings for academic engagement, disruptive behavior, and compliance?
- Does rater accuracy vary at low, medium, and high levels of these target behaviors?



#### Method:

- Participants (N = 67) were randomly assigned to either:
  - brief training control group
  - brief training with practice and feedback
  - extensive training with practice and feedback

#### Method:

Participants then watched video recordings of elementary-aged students engaged in typical classroom activities and rated their behaviors using DBRs.

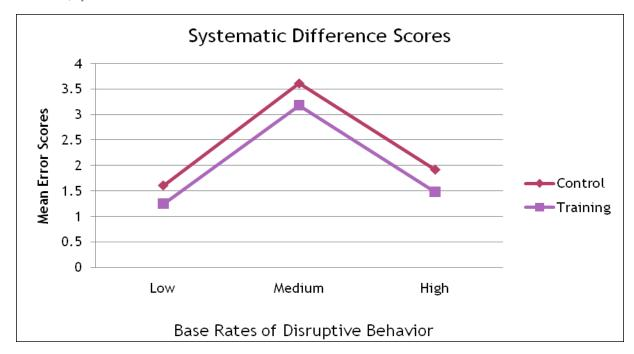
One-week later participants returned to complete a second round of ratings.

#### Results:

- No significant differences between first and second week ratings. thus ratings were collapsed.
- No significant differences were found between brief and extensive trainings; thus training conditions were also collapsed.

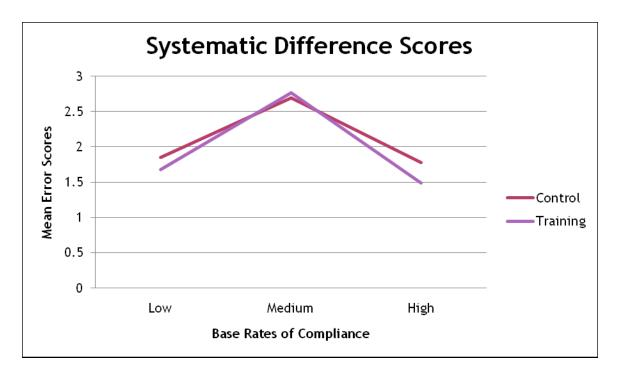
### DISRUPTIVE BEHAVIOR

- Training significantly improved participants' ability to accurately rate disruptive behavior.
  - Main effect of condition was significant, F(1, 2144) = 12.393, p < .001
- Participants rated disruptive behavior most accurately when base rates of behavior were low or high.
  - The main effect of base rate of behavior was also significant, F(2, 2144) = 154.070, p < .001



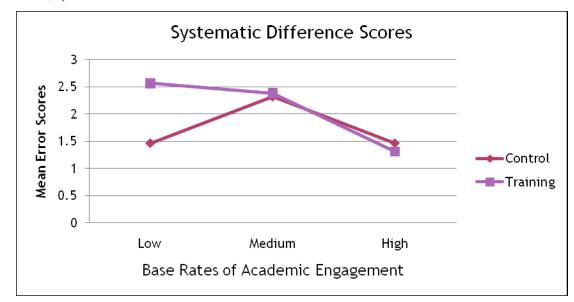
### COMPLIANCE

- Training did not improve overall ability to rate compliance
  - Main effect of condition was not significant, F(1, 2144) = .583, p = .445
- Participants rated compliance most accurately when base rates of behavior were low or high.
  - Main effect of behavioral level was significant, F(2, 2144) = 21.550, p<.001



### ACADEMIC ENGAGEMENT

- Training did not improve overall ability to rate academic engagement.
  - Main effect of condition not significant, F(1, 2144) = 1.267, p = .260
- Participants rated AE more accurately when base rates were high (M = 1.35), as compared to medium (M = 2.36) or low (M = 2.44).
  - Main effect of base rate of behavior was significant, F(2, 2144) = 69.252, p < .001



## TRAINING STUDY 2 SUMMARY

- Analysis indicated that training which included <u>practice with feedback</u> resulted in improved systematic accuracy for rating disruptive behavior.
- Participants rated disruptive behavior and compliance most accurately when base rates of behavior were low or high.

#### Research Question

The purpose of this study was to examine the impact of adding Frame of Reference (FOR) and Rater Error Training (RET) to standard DBR training involving practice and feedback (STANDARD). In addition, the amount of exposure to practice with feedback was evaluated.

#### Methods

- Participants were 177 undergraduate students recruited from a university in the southeast.
- Participants were assigned to one of six conditions a priori. Each condition was comprised of one of three types of training (Standard, FOR, and FOR+RET) and one of two levels of exposure (3 or 6 clips).
- Pretest-Posttest design was used to estimate the effect of each training condition

#### Results

- Most groups were not significantly more accurate.
- BUT... "exposure" mattered for some clips
  - Thus, "Standard Training" should suffice as long as sufficient opportunities for practice and feedback are provided.
- Taken together, it was recommended that future DBR-related work focus on the development of a standard DBR training package.


## CURRENT DIRECTIONS: DBR TRAINING SITE



Hover for Definitions: Academically Engaged | Respectful | Disruptive

AE RES DB SITE

**Your Rating:** 



# SUMMARY: STRATEGIES FOR TRAINING TEACHERS

- Use global behavior descriptions
- Focus on positive academic behaviors (e.g., academic engagement, on-task)
- Practice with feedback may be a helpful strategy for training teachers
- There may be no benefit to lengthy (e.g., >15 min) trainings on how to complete DBRs
- DBR-BASIS

# **QUESTIONS?**

Contact:

Dr. Chris Riley-Tillman - rileytillmant@ecu.edu

Dr. Sandra Chafouleas - sandra.chafouleas@uconn.edu